

# Starting out with Erasmus+ School Education

Lycée Michel-Rodange

13 November 2019





### **Erasmus+**

EU programme for Education, Training, Youth and Sport (2014-2020)

# What are the challenges in school education?

- Reinforcing the development of key competences
- Strengthening the profile of the teaching professions
- Promoting a comprehensive approach to language teaching and learning
- Increasing the levels of achievement and interest in STEM
- Tackling early school leaving and disadvantage
- Reinforcing quality in early childhood education and care
- Building capacity for promoting and facilitating recognition of learning periods abroad







# Activities offered to schools (decentralised actions)

### **Learning Mobility of Individuals (KA1)**

 School Education Staff Mobility (KA101)
 Professional development opportunities for staff, including teaching, training and job-shadowing abroad

### Strategic partnership (KA2)


- School Exchange Partnerships (KA229)
  International pupil exchanges and study experiences,
  plus staff training and teaching assignments overseas
- Strategic Partnerships for School Education (KA201)
   Collaborative projects with international partners to improve education provision and share innovative practices. 2 types of partnerships:
  - o Strategic Partnerships supporting innovation
  - Strategic Partnerships supporting exchange of good practices












### Who is who in the Erasmus+ world



### **European Commission (EC)**

- Manages the E+ budget
- Organises the calls for proposals
- Sets the priorities, targets and criteria for E+
- Monitors the general implementation of E+ at a European level





### **National Agencies (NA)**

- Provide information on E+
- Administers the selection process for project applications in their country
- Provide support to project holders throughout the project's lifecycle
- Monitor and evaluate the implementation of E+ in their country
- Collaborate with the EC and other NAs



### **Participating organisations**

### In KA1:

- Applicant organisation
- Sending organisation
- Receiving organisation


### In KA2:

 Min. of 3 organisations from 3 different Programme Countries

In KA2 School Exchange Partnership:

 Only 2 schools from 2 different Programme Countries






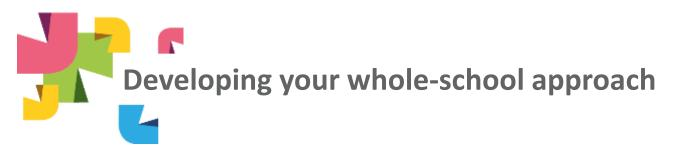
# Things to know before preparing your application

### You should have a:

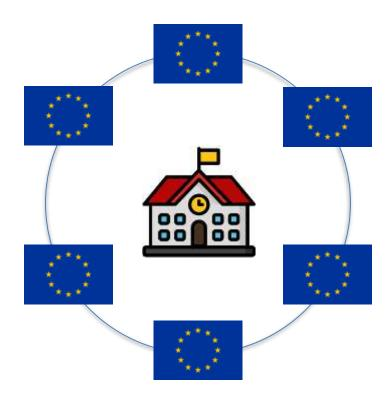
- a **concrete project idea**, agreed on and supported by all those who will contribute to it in your school and, if applicable, your partner organisations;
- a good knowledge of the Erasmus+ Key Action you intend to apply for particularly its objectives and its formal requirements (also known as the eligibility criteria);
- a unique identifier called **Organisation ID** (formerly known as Participant Identification Code) referred to as the OID number; please make sure your project partners, if applicable, also have it (organisations that have already participated in decentralised actions will not have to register again).









European activities as an integral part of development planning within the school










# **Practical tips**

- 1) Formulate the application from the **point of view of your school** (or consortium).
- **2) Be precise**, explain concepts and ideas.
- 3) Make sure your proposal is **coherent**, **concrete and clear** to a reader.
- 4) Support your statements with facts and figures, and use examples.
- 5) Demonstrate a realistic timeframe and explain your working methodology.
- 6) Think about how you plan on produce concrete and sustainable results.
- 7) Explain how you will let other people know about your project.
- 8) Give your draft proposal to a colleague for review.








# **Erasmus+ official application form**



- Specific data in proper fields
- Eligibility requirements
- Mandatory attachments
- Page limits







# 1. Eligibility

Formal requirements



# 2. Quality

Award criteria:

- Relevance
- Project design and implementation
- Project team and the cooperation arrangements (only for KA2)
- Impact and dissemination




# 3. Ranking

· Selection of as many top-ranked proposals as the budget can fund






# Launch of the Erasmus+ Call for Proposals 2020




### **Deadlines** (decentralised actions)

- For KA1 applications: **5 February 2020** 

For KA2 applications: 24 March 2020







### **eTwinning**

The Erasmus+ eTwinning platform is the largest online community of schools in Europe.

www.etwinning.net

### **School Education Gateway**


The School Education Gateway is a single point of entry for European teachers, experts, policymakers and others in the field of school education.

www.schooleducationgateway.eu

# **Erasmus+ Project Results Platform**

The platform offers access to descriptions, results and contact information for all Erasmus+ projects.

http://ec.europa.eu/programmes/erasmus-plus/projects







# How can Erasmus+ help your school

- Help meet the objectives of inspection bodies and national education priorities
- Enhance professional practice for teachers and develop their leadership potential
- Help make staff feel valued and energised
- Inspire pupils and raise learning outcomes across the curriculum
- Expand pupils' horizons, raise their aspirations and boost their life-skills
- Foster tolerance, respect and understanding of other cultures

Make sure you ask for advice at the Erasmus+ NA in your country!

